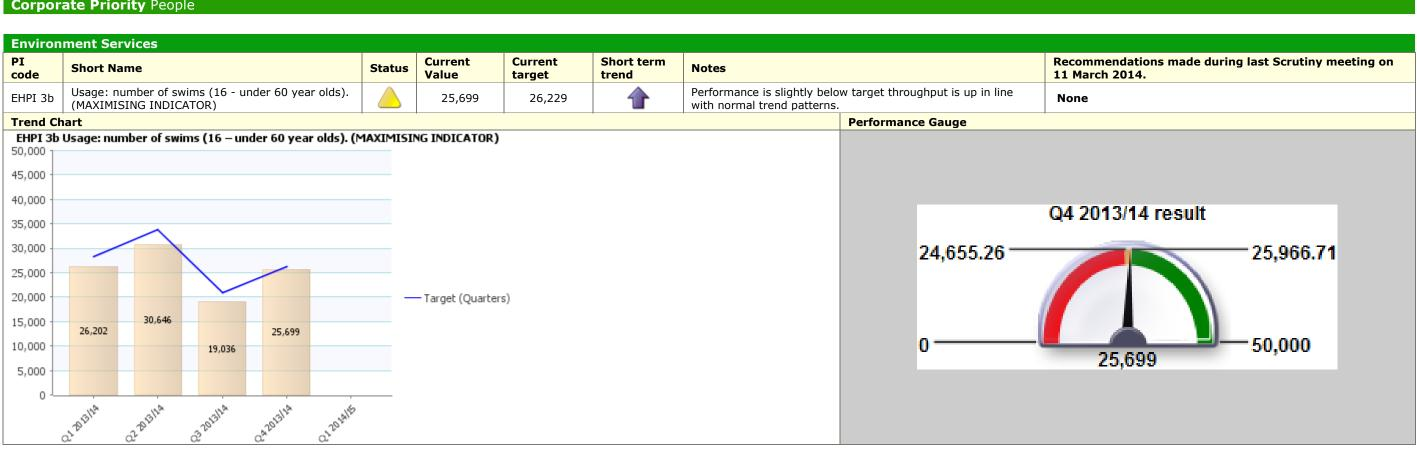
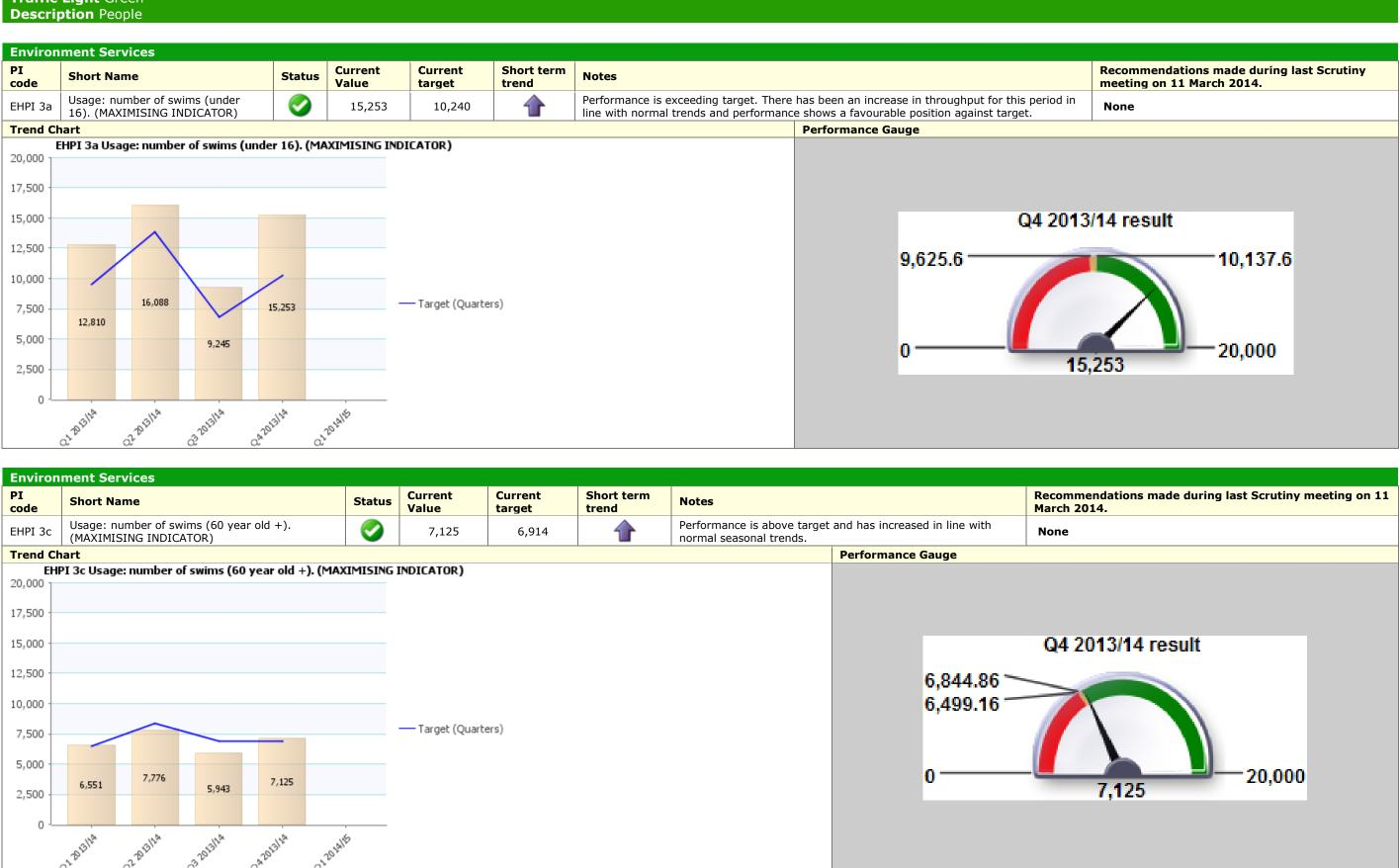
January to April Community Scrutiny Healthcheck 2014/15

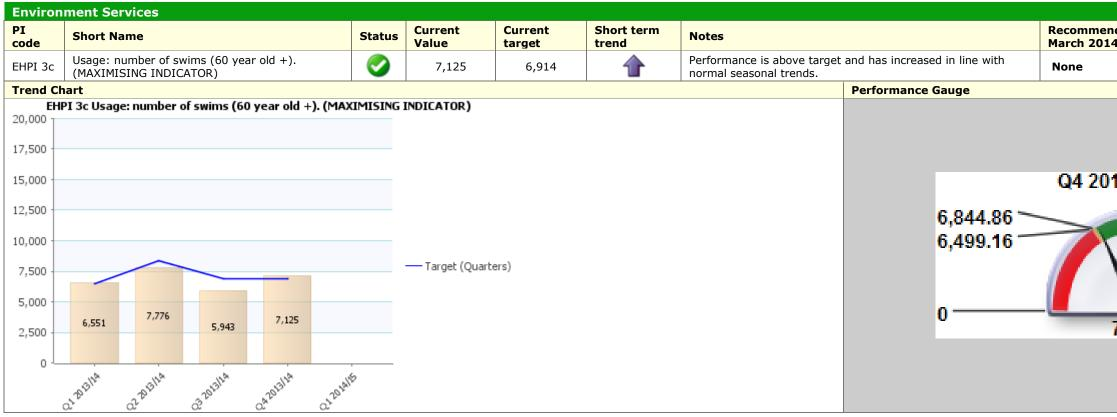
Traffic Light Amber Corporate Priority People

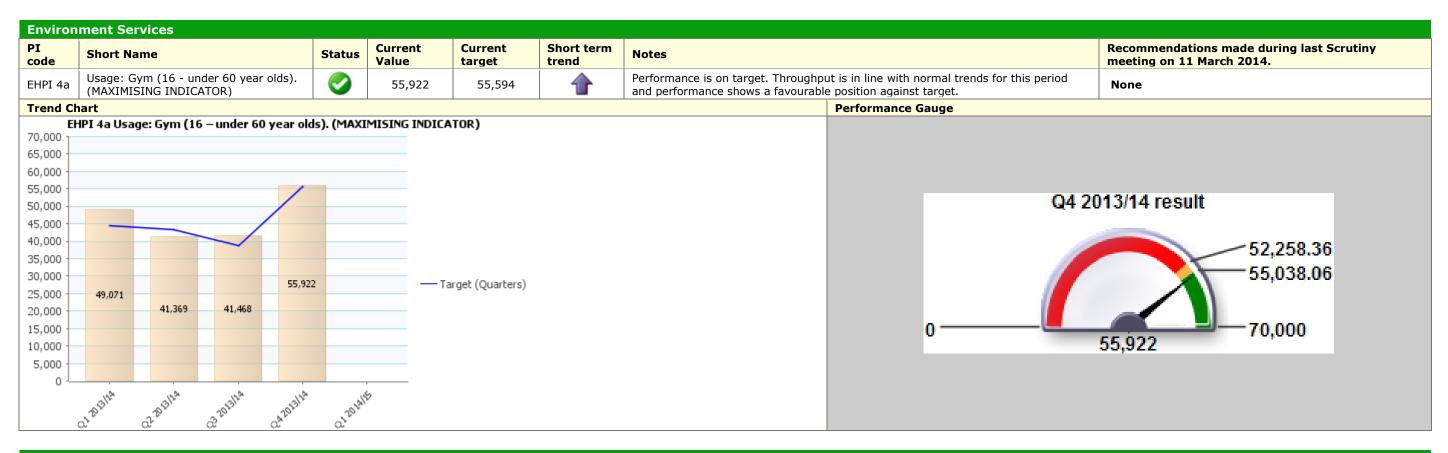




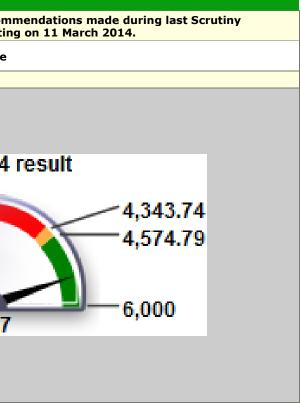
Traffic Light Green

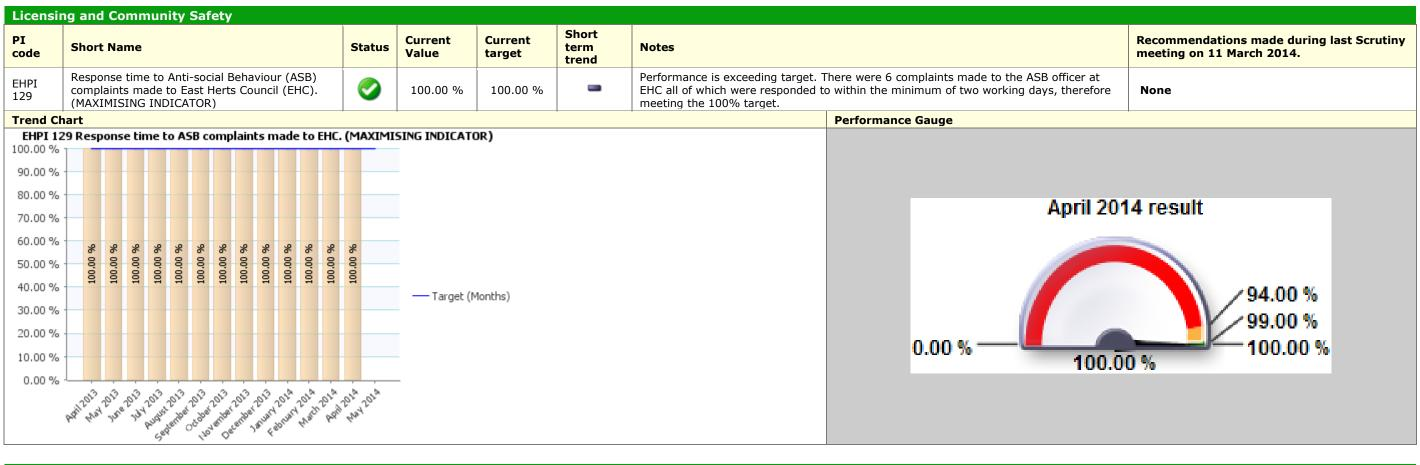






Enviro	nmen	: Serv	ices									
PI code	Sho	rt Nam	ie			Status	Current Value	Current target	Short term trend	Notes		Recommenting
EHPI 4b	Usa (MA	je: Gyn (IMISII	n (60 + y NG INDIC	/ear olds). CATOR)		0	5,417	4,621	1	Performance is exceeding target. The and performance shows a favourable	roughput is in line with normal trends for this period e position against target.	None
Trend C	Chart										Performance Gauge	
	EH	PI 4b U	sage: Gy	m (60 + ye	ar olds). (MAXI	MISING INDIC	ATOR)				
6,000												
5,500												
5,000											0.1.00	
4,500						-					Q4 20	13/14
4,000			~									
3,500	-	-		~								-
3,000												
2,500					5,	,417						
				4,371				— Target (Quarte	ers)			
2,000	3,86	0	3,717									
1,500											a	
1,000											0	5,417
500												3,417
0												
	Q12013/14	പി	DBHA	032013114	0.42013	1 ¹⁰⁴	1.2014115					







Traffic Light Data Only Corporate Priority People

Revenue	es and Benefits							
PI code	Short Name	Status	Current Value	Current target	Short term trend	Notes		Recommend March 2014
EHPI 10.1	Council Tax Support caseload (MAXIMISING INDICATOR)	N/A	6,939	N/A	N/A	Trend analysis will commence new indicators.	from May 2014 as these are	None
Trend Cha	art			·		·	Performance Gauge	•
9,000	EHPI 10.1 Council Tax Support caseload (MAXIMI	ISING INDI	CATOR)					
8,000								
7,000								
6,000		-						
5,000								
4,000	m li							Apri
3,000		6,9	- Target (Mont	ths)				
2,000								
1,000								
Paylet	All All are and All All All All All All All All All Al	11. 201. A						

PI code	Short Name	Status	Current Value	Current target	Short term trend	Notes		Recommendat March 2014.
EHPI 10.3	Housing benefit caseload (MAXIMISING INDICATOR).	N/A	6,356	N/A	N/A	Trend analysis will commence new indicator.	from May 2014 as this is a	None
Trend Cha							Performance Gauge	
8,000 7,000 6,000 5,000 4,000 3,000 2,000 1,000 0 8,000	EHPI 10.3 Housing benefit caseload (MAXIMIS	6,356	Target (Mo	onths)				

Essential Reference Paper C

ndations made during last Scrutiny meeting on 11 4. ril 2014 result 6,939 dations made during last Scrutiny meeting on 11 N/A

Traffic Light Unknown Description Prosperity

Economi	ic Development						
PI code	Short Name	Status	Current Value	Current target	Short term trend	Notes	Recomm 11 Marc
EHPI 11.1	Rental income from traders. (MAXIMISING INDICATOR)	N/A	N/A	N/A	N/A	First data entry will commence from Quarter 1 for 2014/15 as this is a new indicator.	None

Economic Development										
PI code	Short Name	Status	Current Value	Current target	Short term trend	Notes	Recommon on 11 Ma			
EHPI 11.2	Number of producers at Hertford farmers market. (MAXIMISING INDICATOR)	N/A	N/A	N/A	N/A	First data entry will commence from Quarter 1 for 2014/15 as this is a new indicator.	None			

PI	Status		Long Term Trends	Short Term Trends		
l 🔴 Aler	t		Improving	•	Improving	
🛆 War	ning	-	No Change	-	No Change	
📀 ок			Getting Worse	4	Getting Worse	
👔 Unk	nown	. <u> </u>				
Data	a Only					

Essential Reference Paper C

mmendations made during last Scrutiny meeting on arch 2014.

mendations made during last Scrutiny meeting March 2014.